# MONTAGE PLUS & MONTAGE COMMERCIAL

**Ornamental Steel Fence** 





AMERISTARPERIMETER.COM | 800-321-8724

Experience a safer and more open world

**AMERISTAR**®

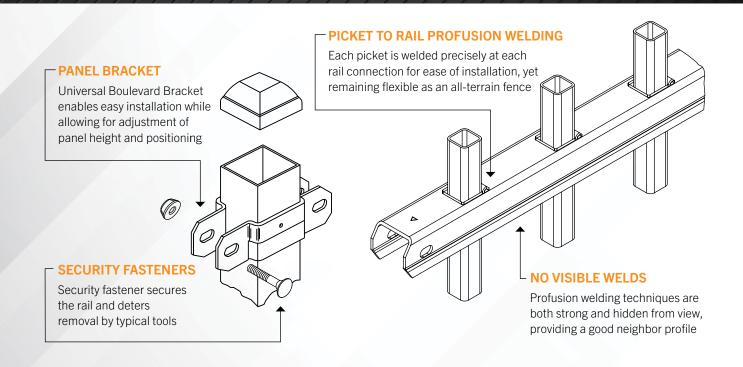
**ASSA ABLOY** 



# MONTAGE PLUS & MONTAGE COMMERCIAL

ORNAMENTAL STEEL FENCE

Traversing varying grades, a variety of distinct product styles and unmatched coating performance, Montage Plus & Commercial fence systems are the preferred choice for ornamental fence.



	PICKETS	RAILS	POSTS	HEIGHTS	COLOR
Plus	¾" SQ. x 18 GA.	1.5" x 1.5" x 14 GA.	2.5" SQ. x 16 GA.	3', 3½', 4', 5', 6'	BLACK
Commercial	¾" SQ. x 14 GA.	1.5" x 1.5" x 14 GA.	2.5" SQ. x 14 GA.	7', 8'	BLACK

#### **ENVIRONMENTALLY RESPONSIBLE**

We lead the way in manufacturing programs and practices that reduce our carbon footprint — monitoring air emissions, stormwater runoff and wastewater discharge and recycling all scrap steel, wood, cardboard, plastics, paper and oil products, giving our products the opportunity to earn project LEED points.





#### **RAKEABLE VS STAIR-STEP**

Fully rakeable panels eliminate any possible security risks due to large gaps under the fence panels.





# **E-COAT**<sup>™</sup>

#### **20 YEAR WARRANTY**

The Montage families of fencing products are manufactured from superior quality materials by skilled craftsmen with the highest standards of workmanship in the industry.

We are so confident in this product, it comes with a 20 year warranty.



# PRE-TREATMENT













































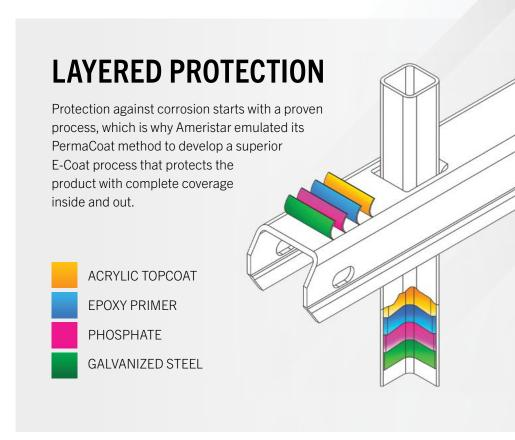
Immersion processes coat and cleanse the inside of the fence components as thoroughly as the outside. This prevents corrosion, giving Montage products the ability to withstand the elements and be maintenance-free.
















### Experience traditional grace.

Extended pickets that culminate to an arrow-pointed spear capture the look of traditional wrought iron fencing. Single, double and arched gates are also available to match this style.






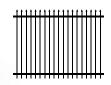




**4-RAIL PANELS** Available in 7' & 8' heights



**3-RAIL PANELS** Available in 3', 3½', 4', 5', 6', 7' & 8' heights



**2-RAIL PANELS** Available in 3', 31/2', 4', 5', & 6' heights



**STANDARD BOTTOM RAIL** 



**BOTTOM RAIL** 



4" GAP Standard



3" GAP





### Enjoy sleek modernism.

The flush top rail projects a more modern, streamlined look, making it one of the most popular styles in the Montage family. Single, double and arched gates are also available to match this style.





**BOTTOM OPTION** 






**4-RAIL PANELS** Available in 7' & 8' heights



**3-RAIL PANELS** Available in 3', 3½', 4', 5', 6', 7' & 8' heights



2-RAIL PANELS Available in 3', 31/2', 4', 5', & 6' heights



STANDARD **BOTTOM** RAIL



**BOTTOM RAIL** 



4" GAP Standard



3" GAP





### Customize your look.

The extended flat-topped pickets serve as a base for your choice of accent finials, providing a customized design. Single, double and arched gates are also available to match this style.











**QUAD** CAP **FLARE** 

**TRIAD** 













Available in 7' & 8' heights



**3-RAIL PANELS** Available in 3', 31/2', 4', 5', 6', 7' & 8' heights



2-RAIL PANELS Available in 3', 31/2', 4', 5', & 6' heights



**BOTTOM RAIL** 



**STANDARD BOTTOM RAIL** 



4" GAP Standard



3" GAP





### Capture definitive beauty.

Alternating picket heights topped with arrow-pointed spears give the Warrior a distinctive look indicative of wrought iron fencing. Single and double walk gates are also available to match this style.





**BOTTOM OPTION** 



NFIN



3-RAIL PANELS Available in 3', 3½', 4', 5', & 6' heights



2-RAIL PANELS Available in 3', 3½', 4', 5', & 6' heights



STANDARD BOTTOM RAIL

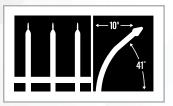


FLUSH BOTTOM RAIL



**4" GAP** Standard





### Gain intrepid fortification.

Pickets curve outward gracefully with a duality that acts as an attractive yet visually intimidating deterrent. Single and double gates are also available to match this style.








NFI



**4-RAIL PANELS**Available in 7' & 8' heights



3-RAIL PANELS
Available in
7' & 8' heights





PICKET SPACING





### Relax in style.

Montage Plus and Montage Commercial Pool, Pet & Play provides additional safety and security with 3" airspace between pickets. This also provides increased panel strength due to the additional picket to rail connections.

















Available heights

**2-RAIL** 3', 3-1/2', 4', 5', 6'

**3-RAIL** 3', 3-1/2', 4', 5', 6', 7', 8'

**4-RAIL** 7', 8'



**STANDARD BOTTOM RAIL** 




**FLUSH** 

**BOTTOM RAIL** 

**BOTTOM OPTION** 

## **SWING GATES**




# SINGLE AND DOUBLE SWING GATES

All swing gates are manufactured with the highest quality materials by skilled craftsmen and are fully welded for unparalleled strength and durability.



### **ARCHED GATES**






# SINGLE AND DOUBLE ARCHED GATES

Steel Estate Entry Gates are designed with a timeless elegance and are built to last with welded construction at every intersection. The one-of-a-kind compound arch provides a seamless transition from ornamental fence to decorative gate.

### **EXODUS GATES**



- Meets IBC Group I-2 Egress Requirement
- Pre-assembled
- Quick Install



### ALL-IN-ONE PEDESTRIAN GATE SYSTEM

Designed to mitigate multiple trips to the job site this all-in-one gate system has all required panic exit device hardware pre-installed and is available in both Single and Double Swing.



### TRANSPORT® & PASSPORT® GATES

## ENGINEERED CANTILEVER GATES

TransPort is a revolutionary cantilever gate system made up of three components: frame, facade and hardware. The component design decreases the risk of damage during transit and does not require a team of installers or machinery to install the gate system. The cantilever gate can easily be installed with a standard three-man crew in about two hours.



# STEEL V-TRACK ROLL GATE DESIGN

PassPort is an innovative roll gate system with a robust fabricated design. Its rigid framework enables the gate system to glide effortlessly across its on-grade track, and its V-Track design provides the least amount of space required for a slide gate system. The reversible design of the PassPort roll gate insures a flawless installation by allowing the gate to be installed on either side of the gate opening.





# ARCHITECTURAL SUPPORT AND SOLUTION SPECIALISTS

Ameristar's Project Solution Specialists are experienced in every facet of perimeter security design. Our goal is to assist the architectural community in finding the best perimeter and entry solutions for their projects.

ameristarperimeter.com/architects

# Why Choose Ameristar?

# KNOWLEDGE AND EXPERIENCE

For over 40 years we've delivered aesthetically pleasing, high-quality and innovative fencing products with superior design strength and easy installation.

### PROVEN CAPABILITIES

Our integrated in-house processes, extensive raw materials and finished goods inventory translate into quality, on-time delivery.

### **INDUSTRY LEADERSHIP**

We continually raise the bar in manufacturing customer-focused solutions. Our high standards produce premium products that go beyond merely meeting minimum industry standards.









AMERISTARPERIMETER.COM | 800-321-8724

Experience a safer and more open world

#6015 | 2022

